

















e-Frame EU FP7 Project Final Conference Amsterdam, 10-11 February 2014

Web 2.0 Networking for measuring progress

Donatella Fazio, Istat e-Frame NETWORK Coordinator Web-COSI Scientific Coordinator





Summary

This workshop deals with the Web2.0 opportunities for the involvement of citizens and society at large on the new measurements beyond GDP for the construction of progress statistics towards a better integration of official and non official data.

The presentation is structured in the following points:

- 1. The Web2.0 era: the impact on statistical information and data
- 2. The Web 2.0 and the debate on "beyond GDP"
- 3. The European Network on Measuring Progress on the Wikiprogress platform: the experience and the lessons learned
- 4. The new FP7 project Web-COSI: Web COmmunities for Statistics for Social Innovation

The Web 2.0 era: the impact on statistical information and data

- •In the last decade Information Communication Technology (ICT) has revolutionised the manner in which information is created and shared
- •In the frame of Europe 2020 strategy, the process was attested by the European Commission with the broadcast of the **Digital Agenda for Europe** (DAE) identifying priority areas to get the most out of digital technologies
- •The ICT process is having a **direct impact on statistical data** collection, production, dissemination, visualisation and retrieval
- •Web 2.0 applications (Wikipedia, Facebook and Twitter) have introduced a new **participatory process** expanding the horizons, encouraging the sharing of information and data
- •The interaction among the online communities allows producers and consumers of information to meet without "boundaries" **exploring the role of official and non official statistics** contributing to shape "the way" information and data are collected, produced and shared

The Web 2.0 and the debate on "beyond GDP" (1/2)

- •In the last decade the statistical and economic debate has been dominated by the topics related to the **measurement of well-being and societal progress beyond GDP**
- •The Web 2.0 has deeply contributed to enlarge and to foster the debate on the complex phenomena related to new indicators beyond GDP
- •Since the beginning of the new millennium, fundamental **international initiatives** have been carried out, by the public and private world of research and at institutional level, in order to pave the way towards **better statistics** beyond GDP.

Among them:

- •OECD World Forums (Palermo 2004, Istanbul 2007, Busan 2009 and New Delhi 2012)
- the EU "Beyond GDP" Initiative launched in 2007(EU Roadmap 2009)
- the **Stiglitz-Sen-Fitoussi Commission** (2008)
- the European Statistical System **Sponsorship group on 'Measuring Progress,** well-being and sustainable development (Final Report 2011)



The Web 2.0 and the debate on "beyond GDP" (2/2)

- •Over time the Web 2.0 has involved in the "beyond GDP" debate countless of local, national and international actors contributing to create a **global movement** including civil society organisations, social entrepreneurs, researchers, consumers, workers, citizens and society at large
- •Taking advantage of Web 2.0, many European and global initiatives have been set up to enlarge the discussion and to push on implementing new ways of collecting and producing information, requiring to involve communities and to collect data from communities ('Big Data') reshaping the "definition" of statistics **bringing to a bottom-up approach**. Among these initiatives:
- •OECD has launched the **Better Life Index** (2011) designed to invite users to visualise and compare some of the key factors like education, housing, environment that contribute to well-being in OECD countries
- •European NSIs have carried out **stakeholders' consultation** fostering the dialogue with society at large in order to develop new official statistics and concise indicators beyond GDP (**BES** in Italy, National Well-being Initiative in UK)

The above debate and initiatives allows to define the main streams for the research needs for better statistics beyond GDP



on *theoretical* and *methodological* aspects of the measurements (set of indicators, composite indicators, dash board,..)



on the development of tools to *collect, produce* and *share* data using the opportunities given by Web2.0

foster the use of non official data (open data/big data) empower the use of civil society grass root local data foster the near real-time information



on communication aspects to

foster the involvement of communities for the construction of statistics

educate for the understanding and usage of the new indicators





The e-Frame NETWORK The new FP7 project Web-COSI

Contribute to respond to these needs

≻The e-Frame NETWORK

fostering the European position in the global debate beyond GDP

➤ The new FP7 project Web-COSI

fostering the involvement of communities for the construction of statistics



The e-Frame NETWORK (1/5)



•e-FrameNet European Network on Measuring Progress was set by ISTAT within the e-Frame Project

It was launched in June 2012

•The objective of the Network is to contribute to the establishment of a **European position** in the debate on new indicators for the measurement of societal progress and well-being beyond GDP.

The Network aims at:

- •connecting all stakeholders, researchers, civil society organisations, policymakers and society at large
- •involving stakeholders in the activities of e-Frame project and beyond
- •enabling stakeholders via the platform to contribute to the outputs of the project



The e-Frame NETWORK (2/5)

- •e-FrameNET is hosted by **Wikiprogress.org** in a dedicated section to drive the European debate towards the global dimension of the platform hosted by OECD
- •It stands alongside the Regional Networks of **Africa** and **Latin America** representing a dedicated space where the European position can be visualised and analysed, so as to support decisions at local, national and international levels
- •The members of the Network are organised in a **database**, centrally managed by Istat, that allows for the creation of mailing lists to involve the members in the debate and to disseminate relevant activities linked to the topics beyond GDP



The Wikiprogress platform was launched at the 3rd OECD World Forum on "Statistics, Knowledge and Policy" held in Busan, Korea in 2009. It's an open source global platform crowd sourced allowing users to generate content by developing information and data. It counts: 30,000 subscribers and about 20,000 monthly visits

The e-Frame NETWORK (3/5)

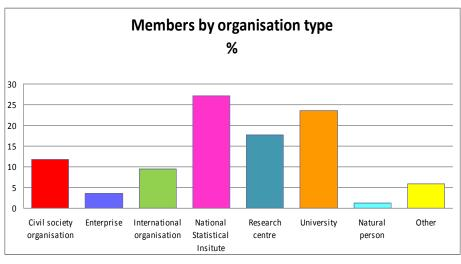
The European Network on Measuring Progress on Wikiprogress.org offers interactivity in a global dimension through online discussions, blogs, eBrief, news alerts,...

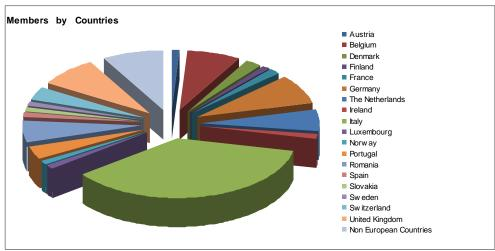
Some achievements:

- release of monthly News Alerts
- participation in several on line consultation on Wikiprogress.org. Among these:
- 1) Reducing poverty is achievable, 6-15 March 2013
- 2) How Should Child Well-Being be Measured? 19 June 2 July 2013
- 3) How should older people's well-being be measured? 3 15 October 2013
- blog on
- 1) What is the European Network on Measuring Progress? 13 August 2013

The e-Frame NETWORK (4/5)

e-FrameNET forms a **community** around the subject of measuring well-being in European countries. Key members include European NSIs, civil society organisations, academia and research centres, spread around Europe and abroad.





The e-Frame NETWORK (5/5)

Useful to learn from the e-FrameNET experience:

The Web 2.0 platforms and networks undoubtedly facilitate **collaboration and participation**, ensuring the movement is inclusive and growing.

They can help to reshape the ways in which **statistical information and data** can be shared and disseminated and to engage citizens and motivate them to contribute and access statistics.

Online discussions are a very good way of **getting users** to contribute

- •Online platforms require work and money: resources demanding
- •While wiki can be termed as "plug and play" or "off the shelf". Your communities will have demands that need to be met
- •Quality assurance: diversity and inclusion are key elements to "good quality", the team has to do a light post facto review of the material submitted

The new FP7 Web-COSI project (1/11)



Web COmmunities for Statistics for Social Innovation www.webcosi.eu

a two-year CA project (1/2014 -12/2015) funded by the EC-DG CONNECT, FP7

Web-COSI is built upon the **increasing trust in collectively-generated statistics** based on the idea that collaborate through crowd sourced platforms can contribute to produce better statistics beyond GDP empowering the use of non official data.

fostering the engagement of citizens and society at large in the area of new measures of societal progress and well-being

using the opportunities given by Web2.0

carrying out specific initiatives and target on-line campaigns

implementing tools for collecting/producing/visualizing information and data for a better integration of official and non-official statistics

enforcing the use of locally generated grassroots data developing of a Wiki of progress statistics



The new FP7 Web-COSI project (2/11)

The consortium

•ISTAT the Italian National Statistical Institute (coordinator)



• OECD the Organisation for Economic Co-operation and Development



• LUNARIA the Lunaria- Social Promotion Association



•i-GENIUS the World Community of Social Entrepreneurs



The consortium sees the collaboration among two relevant Institutions – Istat and OECD- and two young civil society organisations - Lunaria and i-genius-representing society at large. Bridging the top-down and bottom-up approaches

All partners are fully involved on beyond GDP debate representing stakeholders' different perspectives and participating to important national and international initiatives related to progress statistics

The new FP7 Web-COSI project (3/11)

Web-COSI is funded within the call ICT-2013.5.5

Collective Awareness Platforms for Sustainability and Social Innovation (CAPS)

The call, within Europe 2020 and the priorities of the Digital Agenda for Europe (DAE), has the general objective "to stimulate and support the emergence of innovative ICT based platforms for grassroots Social Innovation, providing societally, environmentally and economically sustainable approaches and solutions to tackle societal challenges. Such collective intelligence platforms will include collective decision-making tools and innovation mechanisms allowing and encouraging individual and community creativity, participation and situational awareness"

The new FP7 Web-COSI project (4/11)

CAPS projects http://ec.europa.eu/digital-agenda/en/caps-projects

based on the idea that collaborate through crowd sourced platforms can produce solutions for a wide range of social needs

DecarboNet Raising collective awareness about environmental challenges

CAP4ACCESS Collectively removing barriers to inclusion

CATALYST Experimenting new collective forms of creativity and collaboration

Wikirate Enabling citizens to rate companies on corporate social responsibility

D-CENT New tools for direct democracy, participation, new economic models

la4Si Impact assessment of collective awareness platforms

SciCafe 2.0 Promoting new collaboration models

CAP2020 Increasing awareness of the potential of the network effect

CHEST Seed funding for digital social innovation based on the network effect

Web-COSI Increasing trust in collectively-generated statistics

The new FP7 Web-COSI project (5/11)

>Web-COSI deals with



statistics beyond GDP



capitalizes on the long lasting debate **GDP & Beyond**

arises from the GDP & Beyond debate and the global crowd sourcing experiences and initiatives to it related, where Internet communities interact providing a measure of how the roles of producers and users of information are radically changing

>Web-COSI wants to foster



involvement of communities for statistics



capitalizes on the Web2.0 collective platforms

is based on the awareness that the power of online communities grows ever stronger and that the Institutions of diverse type and scope cannot ignore their centrality to produce better statistics for better policies, steering to take co-established decisions responding to the real social needs.

The new FP7 Web-COSI project (6/11)

The project will carry out its 24 months activities: KOM Rome, 9 January 2014

rightharpoonup starting from the mapping of beyond GDP existing initiatives and distilling the best practices of the involvement of the communities for the progress statistics (experiences carried on by the NSIs, by civil society organisations and by social entrepreneurs to steer venture capital)

in the next months the work plan will carry on specific initiatives and target on-line campaigns with the aim to empower the engagement of communities in the debate on progress statistics, reaching a high level of citizens' involvement at the end of the project

➤ the development of a Wiki of progress statistics, at mid term of the project, will constitute a tool to manage for the collection of civil society grass root locally generated non-official data to integrate with official data

▶5 stocktaking and reporting documents on the involvements of communities on statistics beyond GDP in Europe and abroad will be delivered

>communication and dissemination open events will be organised: 5 workshops, 4 focus groups and a final conference

The new FP7 Web-COSI project (7/11)

| OUTPUTS | | 2014 | | | | | | | | | 2015 | | | | | | | | | |
|--|---|------|-----|---|---|---|-----|---|---|---|------|---|---|-----|---|---|-----|-----|--|--|
| | J | F | M A | M | J | J | Α 5 | 0 | N | D | J F | М | Α | M J | J | Α | s o | N D | | |
| Digital Initiatives | | | | | | | | | | | | | | | | | | | | |
| Webinar on well-being & societal progress initiatives in Europe | | | | | | | | | | | | | | | | | | | | |
| Webinar to promote and disseminate the most incisive contents and methods implemented by civil society for societal innovation in the field of collecting statistics on well-being | | | | | | | | | | | | | | | | | | | | |
| Webinar on making data more accessible for society at large | | | | | | | | | | | | | | | | | | | | |
| Set up of a European Wikiprogress University Programme | | | | | | | | | | | | | | | | | | | | |
| Set up of an interactive crowd-sourced map of initiatives in Europe and in the World | | | | | | | | | | | | | | | | | | | | |
| Citizens campaign and 'youth section' and data visualisation competition on the Wikiprogress platform (report) | | | | | | | | | | | | | | | | | | | | |
| A short film for YouTube and social media distribution to showcase better practice examples with reference to the needs defined in the data gathering process | | | | | | | | | | | | | | | | | | | | |
| Tools | | | | | | | | | | | | | | | | | | | | |
| Wiki of progress statistics | | | | | | | | | | | | | | | | | | | | |

The new FP7 Web-COSI project (8/11)

| OUTPUTS | 2014 | | | | | | 2015 | | | | | | | | | |
|---|------|--|--|--|---|---------|------|--------|--|---|---|---|---|---------|---|---------------------|
| Open Events | | | | | | | | | | | | | | | | |
| Workshop on well-being and societal progress crowd sourcing initiatives in Europe | | | | | | | | | | Ш | | | | | | |
| Workshop on the involvement of the communities for the statistics. The development of Wikipedia of Progress Statistics | | | | | | | | | | | | | | | | |
| Workshop to create new methods and develop existing methods on creating critical mass on the usage of data for driving social entrepreneurship initiatives | | | | | | | | | | | | | | | | |
| Workshop to promote and disseminate the contents and methods implemented by civil society for societal innovation in the field of collecting statistics on well-being | | | | | | | | | | | | | | | | |
| EU Seminar comprising social entrepreneurs and EU policy makers to explore the findings of the data and consultations in order to explore implications for policy | | | | | | | | | | | | | | | | |
| Four focus groups of social entrepreneurs in four EU locations to gain a sample perspective on how data can be best utilised in their locality | | | | | | | | | | | | | | | | |
| Final Conference | | | | | | | | | | | | | | | | |
| Documents | | | | | | | | | | | | | | | | |
| Report on mapping initiatives best practice, the results of citizen dialogue on well-being and societal progress | | | | | | | | | | | | П | I | \prod | I | \prod |
| Report on better practice models in a variety of areas related to social entrepreneurship (e.g. health, education, community cohesion) and on the mapping exercise | | | | | | | | | | | | | | | | |
| Report on the NSIs experiences and best practices, focus on EU level | | | | | | Т | | Т | | | | | | \prod | | |
| Report on the potential in civil society participation in the definition of statistics for | | | | | Т | | | | | | | | | | | |
| societal progress beyond GDP, leading to suggestions to civil society networks and EU | | | | | | | | | | | | | | | | |
| policy makers | | | | | | \perp | 4 | \bot | | Д | Ţ | | | | ┵ | $+\!\!+\!\!\!+$ |
| Document to outline the European dimension, in a global perspective, on the involvement | | | | | | T | | | | | Т | | | | | |
| of communities at large for official and non official statistics on well-being and societal | | | | | | T | | T | | | | | | | | |
| progress | | | | | | | | | | | | | | | | $\perp \perp \perp$ |



The new FP7 Web-COSI project (9/11)

The digital activities of the project will be carried out on Wikiprogress.org and www.webcosi.eu and on the other Internet platforms managed by the partners, using social networks, online discussions, blogs, eBrief and an extensive network and local grassroots partnerships creating synergies in order to impact towards a growing integration of top-down and bottom-up approaches for better statistics beyond GDP

A strong communication strategy on the work on going will be carried out through videos and short films for social media distribution connecting with the diverse categories of the stakeholders (from the academia, the business world, the civil society organisations and the producers of data to the citizens and society at large)

Brochure

Website

Videos

A short film for YouTube and social media distribution Policy Briefs

Releases and notes for the press will be delivered by the partners in their countries

The new FP7 Web-COSI project (10/11)

The achievements of the project will **impact** on the main streams of the EC call:

- >catalyzing and enabling new production and consumption patterns, lifestyles, and socio-economic processes based on commons, sharing, exchange, and participation at local and global scales
- >definition of new concrete mechanisms increasing society's resilience, enabled by a more accurate understanding and management of social and environmental problems
- rightered evidence of social innovation based on collective knowledge, which can also make possible new forms of foresight in society (by public bodies, organisations as well as by citizens)
- providing advanced concepts and tools enabling people and communities to share, collaborate, and make use of data/information generated, empowering future social entrepreneurs and innovators to engage in innovative service creation and delivery

THANKS FOR YOUR ATTENTION!

e-FrameNETWORK CONTACTS: rd-projects@istat.it

Coordinator: Donatella Fazio(dofazio@istat.it)

Admistrator: Arianna Carciotto (arianna.carciotto@istat.it)

www.eframeproject.eu

Web-COSI CONTACTS: rd-projects@istat.it

Scientific Coordinator: Donatella Fazio (dofazio@istat.it)

Project Manager: Maria Grazia Calza (calza@istat.it)

•Istat Coordination Team:

Arianna Carciotto (arianna.carciotto@istat.it)

Tamara Zangla (zangla@istat.it)

Maria Francesca D'Ambrogio (dambrogio@istat.it)

www.webcosi.eu





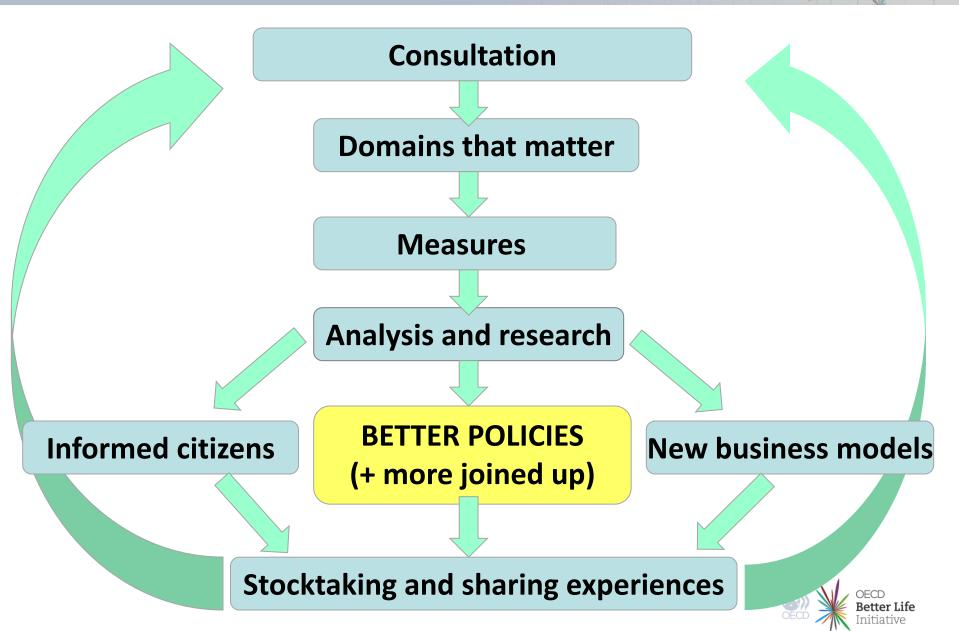
Web 2.0 Networking for Measuring Progress



A well-being cycle







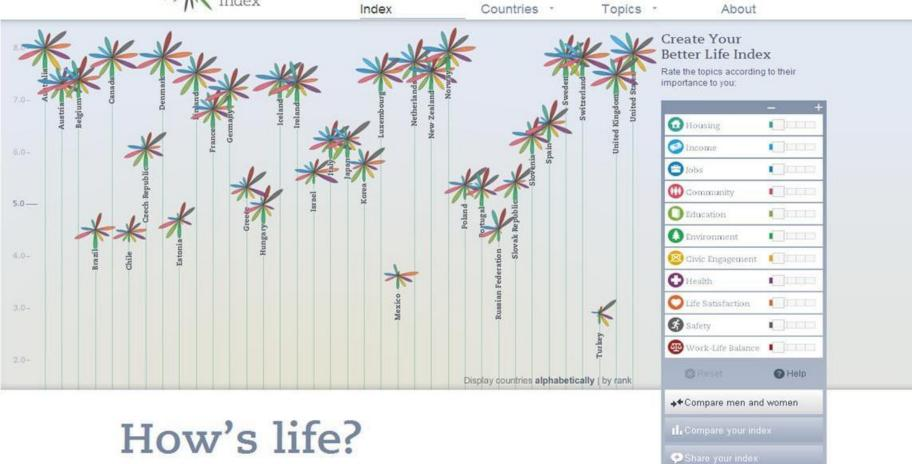
Two OECD tools to engage with citizens







ENIFR contact pecd.org





Wikiprogress

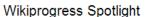






Online Discussion







2013 Education for All Global Monitoring

Media

[edit]

- Digital social innovation: ground-up policy making (Nesta blog 5.2.14)
- Why progress in women's rights has been compromised (Guardian 4.2.14)
- How to innovate: making technology work for development (Guardian video 3.2.14)









The January 2014 eBrief is OUT!

Get the latest Well-being and Progress news.

The 2013/4 Education for All Global Monitoring Report has been launched!